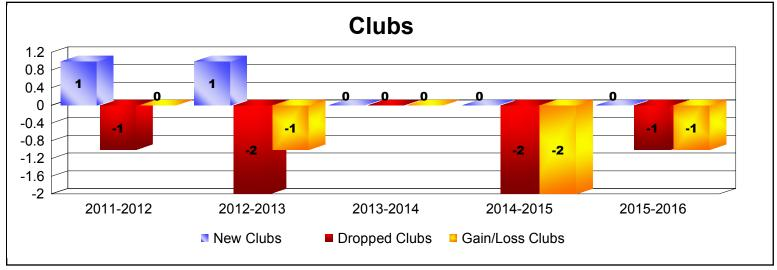
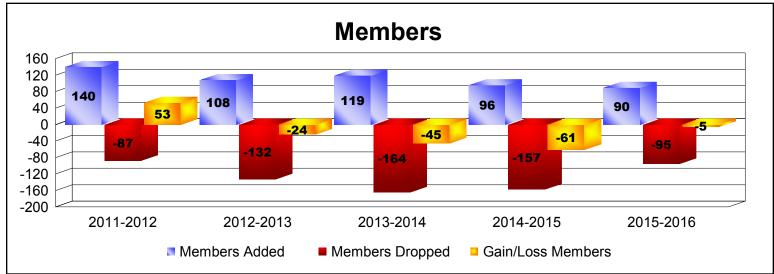
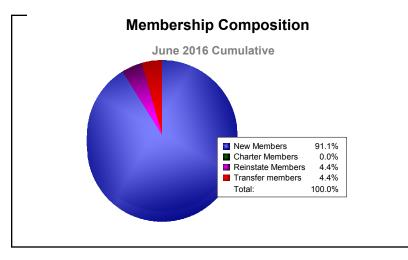
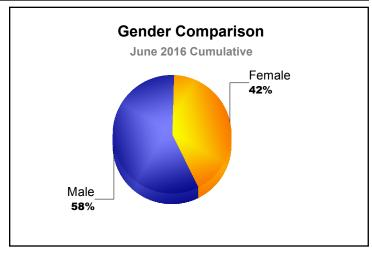
District O 3 As of June 2016 Cumulative

Year	New Clubs	Dropped Clubs	Gain/ Loss Clubs	New Members	Charter Members	Reinstate Members	Transfer Members	Total Member Added	Total Members Dropped	Gain/ Loss Members
2011-2012	1	-1	0	101	33	4	2	140	-87	53
2012-2013	1	-2	-1	75	24	3	6	108	-132	-24
2013-2014	0	0	0	102	3	5	9	119	-164	-45
2014-2015	0	-2	-2	82	1	8	5	96	-157	-61
2015-2016	0	-1	-1	82	0	4	4	90	-95	-5
Average	0	-1	-1	88	12	5	5	111	-127	-16









MBR0065 Page 1 of 1 9/15/2016 10:46:44AM